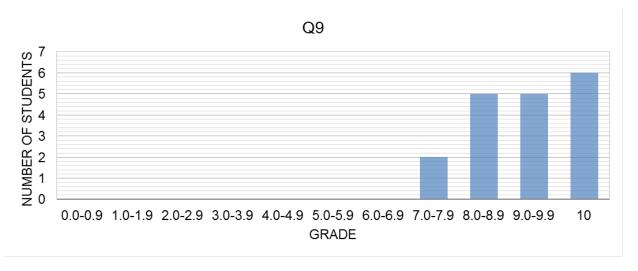
# **QUIZ 9 – Report**

(Similarities)

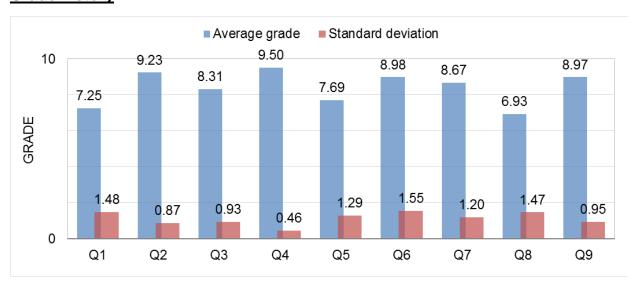
### **General**

Total number of students	24
Attended	18
Missed	6
Average grade	8.97
Standard deviation of grades	0.95

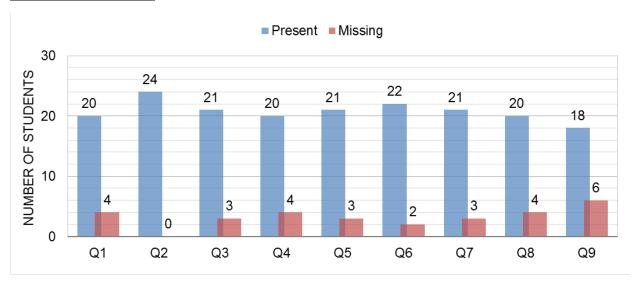
## **Grade distribution**



### **Grade history**



## **Attendance history**



#### **Comparison with last three years**



### **Comments**

- Some students made mistakes in calculating the Pi group for the power.
- Few students did not calculate the final value of angular velocity and power.