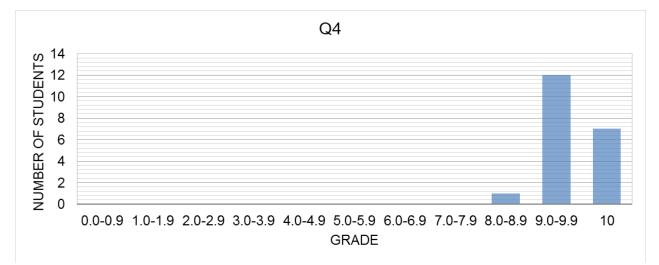
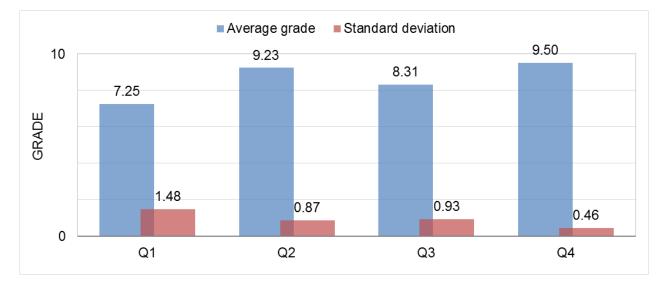
QUIZ 4 – Report

<u>General</u>

| Total number of students | 24 |
|------------------------------|------|
| Attended | 20 |
| Missed | 4 |
| Average grade | 9.50 |
| Standard deviation of grades | 0.46 |

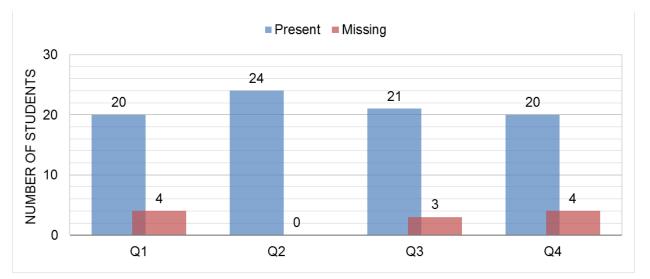
Grade distribution



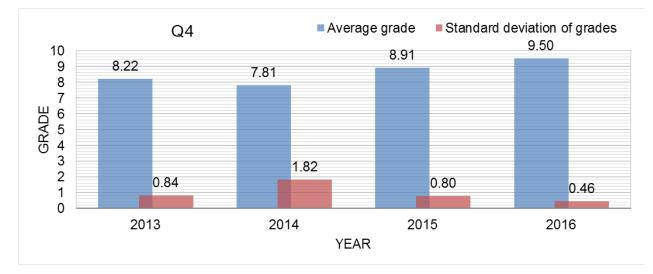


Grade history

Attendance history



Comparison with last three years



Comments

- Some students made mistakes in calculating the velocities.
- Some students made mistakes in calculating *h_p* and, consequently, got a wrong value for *P*.
- Few students did not use the format or used it only partially.