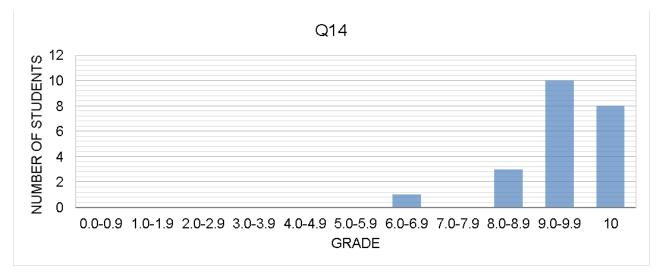
QUIZ 14 – Report

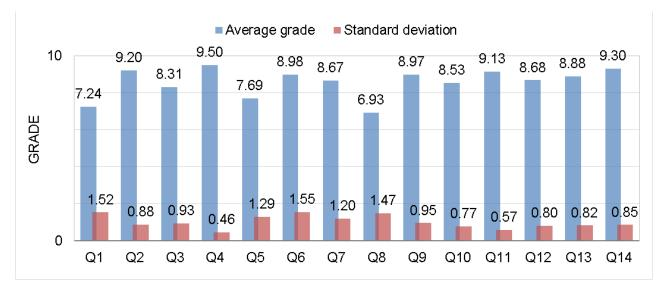
(Potential flow)

<u>General</u>

Total number of students	23
Attended	22
Missed	1
Average grade	9.3
Standard deviation of grades	0.85

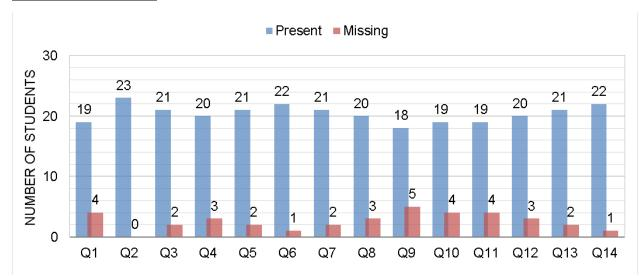
Grade distribution



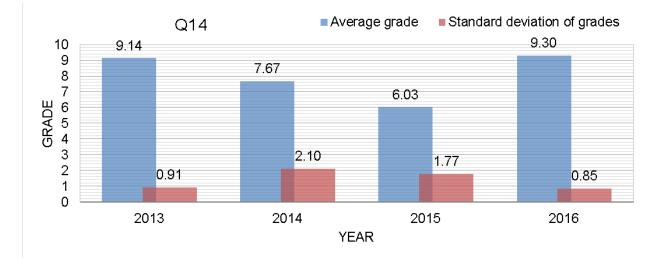


Grade history

Attendance history



Comparison with last three years



Comments

- Some students did not calculate the velocity at the cylinder (r=a) in part (a).
- Some students made calculation mistakes in computing the circulation in part (b).