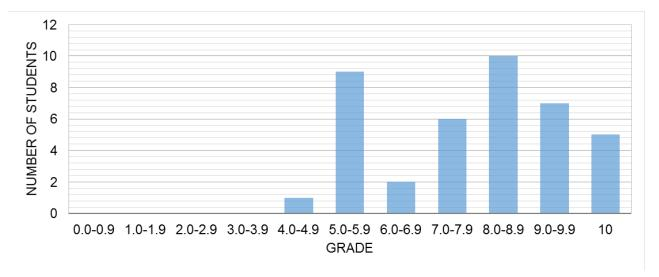
QUIZ 7 – Report

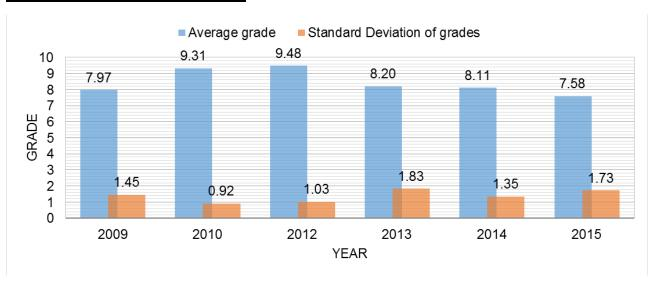
General

Total number of students	42
Attended	40
Missed	2
Average grade	7.58
Standard deviation of grades	1.73

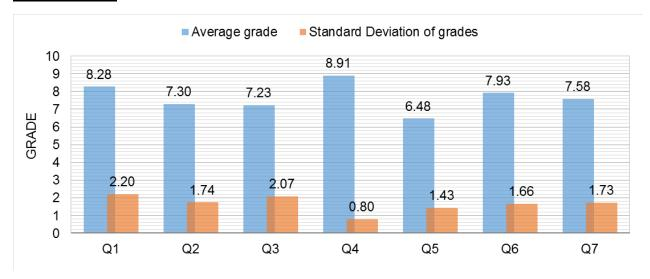
Grade distribution



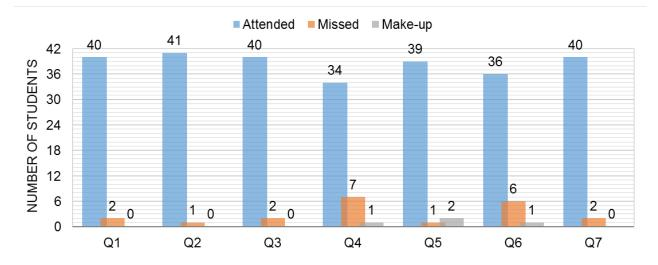
Comparison with last five years



Grade history



Attendance history



Comments

- Many students did not consider F among the total number of variables.
- Many students obtained four Pi groups instead of five since their total number of variables was seven (instead of eight).
- Some students made calculation mistakes in deriving the Pi groups.
- Few student did not approach the problem correctly and were not able to derive **non-dimensional** Pi groups.