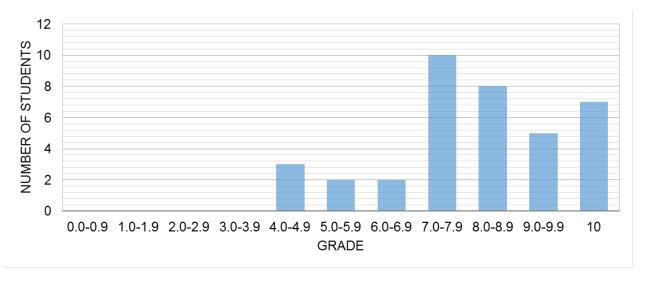
QUIZ 6 – Report

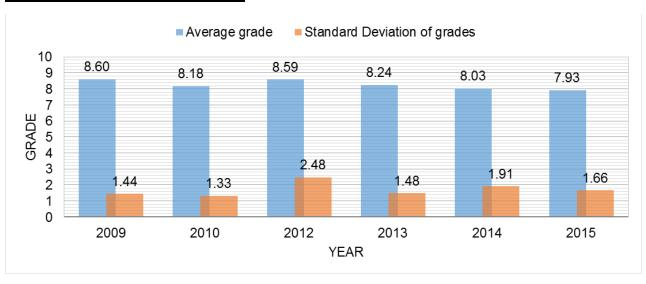
General

Average grade Standard deviation of grades	1.66
Averege grade	7.93
Missed	5
Make-up	1
Attended	36
Total number of students	42

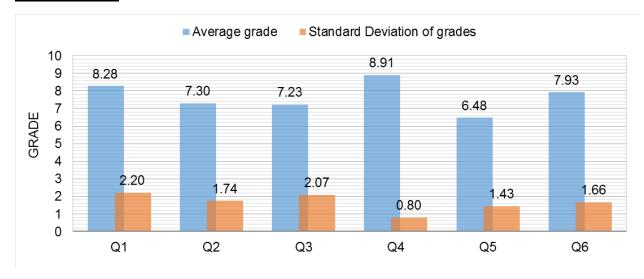
Grade distribution



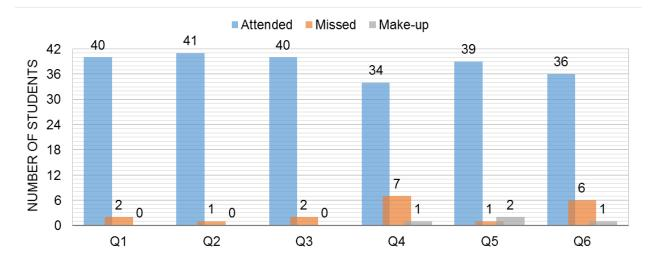
Comparison with last five years



Grade history



Attendance history



Comments

- Some students did not used the no-slip condition at the top wall. Instead they imposed the shear stress equal to zero.
- Some students made calculation mistakes.