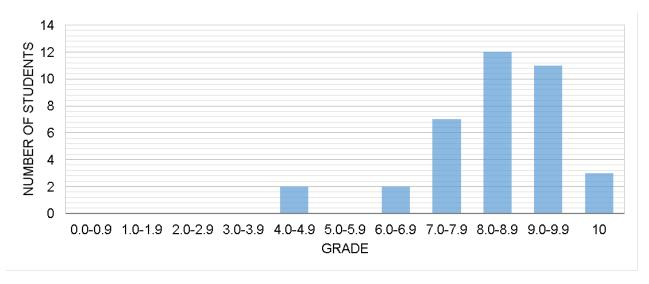
# **QUIZ 12 – Report**

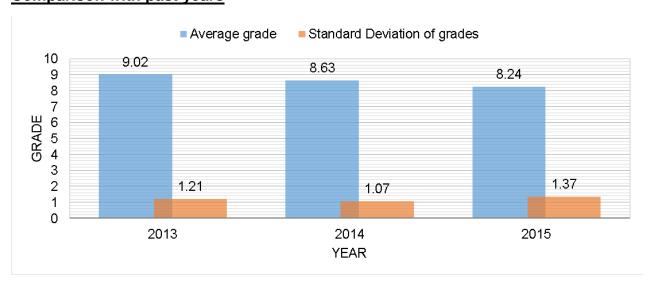
### **General**

Total number of students	41
Attended	37
Missed	4
Make-up	0
Average grade	8.24
Standard deviation of grades	1.37

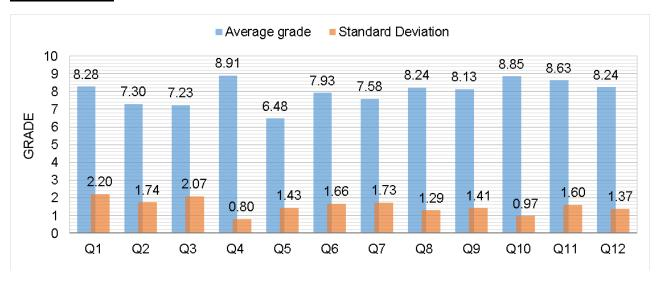
## **Grade distribution**



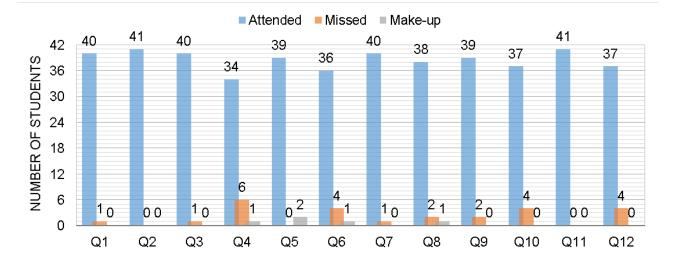
### **Comparison with past years**



### **Grade history**



#### **Attendance history**



### **Comments**

- Many students made calculation mistakes.
- Few students used the relations for laminar flow in the turbulent case and vice versa.