# HW 9 - Report

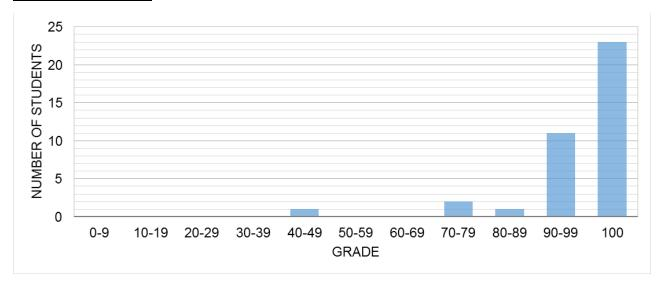
## <u>General</u>

Total number of students	41
Number of submitted HW	38
Number of not submitted HW	3
Number of problems	4
Average grade	95.23
Standard deviation of grades	10.79

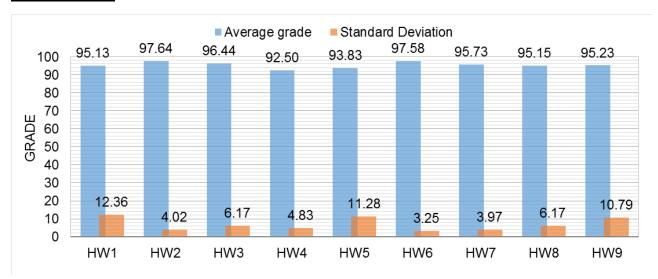
## Individual problem breakdown

Problem	6.22	6.25	6.36	6.39
Average grade	9.97	9.68	9.44	10.00
Standard deviation of grades	0.11	0.60	1.24	0.00

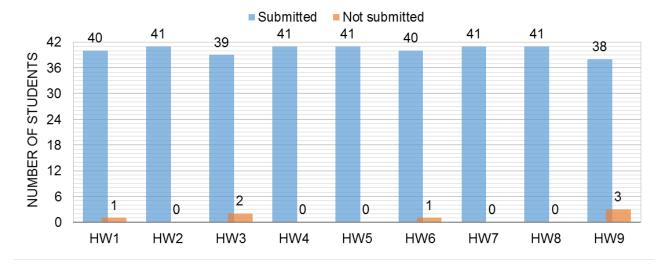
### **Grade distribution**



#### **Grade history**



#### **Submission history**



#### **Comments**

- Few students did not report the flow rate in m<sup>3</sup>/hr as required (P6.25).
- Some students made mistakes in calculating the friction velocity u\* (P6.36).