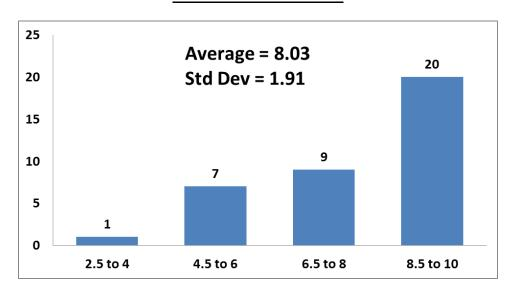
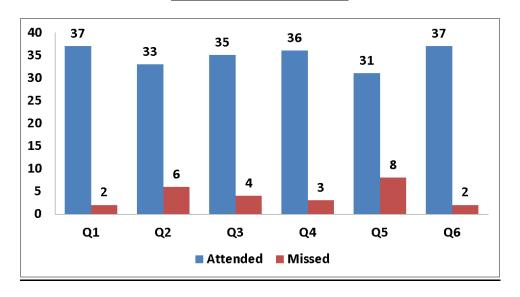
QUIZ 6 REPORT

	Number of Students
Total	39
Attended	37
Missed	2
Make-Up	0

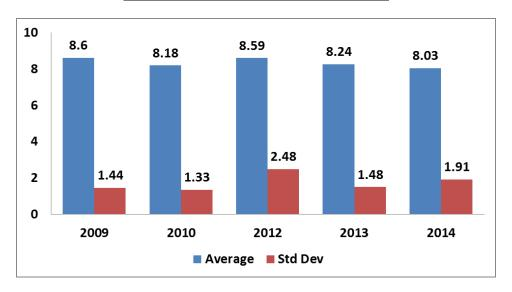
GRADE DISTRIBUTION



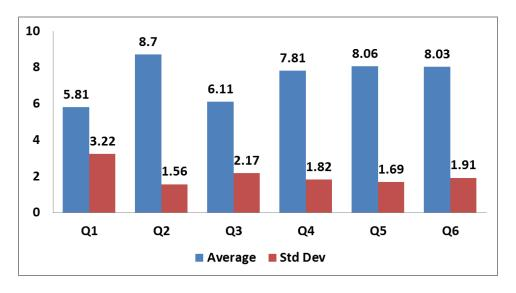
ATTENDANCE HISTORY



COMPARISON WITH LAST 4 YEARS



Comparison of Quizzes 2014



SPECIAL COMMENTS

- Very few students did not format response
- The only recurring error was students not understanding which terms simplify in N.S.