## 57:020 (ENGR:2510)

## Fluid Mechanics

# Class Notes Fall 2016

Prepared by: Professor Fred Stern

Typed by: Stephanie Schrader (Fall 1999) Corrected by: Jun Shao (Fall 2003, Fall 2005) Corrected by: Jun Shao, Tao Xing (Fall 2006) Corrected by: Hyunse Yoon (Fall 2007 ~ Fall 2016) Corrected by: Timur Kent Dogan (Fall 2014)

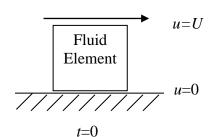
## CHAPTER 1: INTRODUCTION AND BASIC CONCEPTS

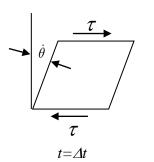
#### Fluids and the no-slip condition

Fluid mechanics is the science and technology of fluids either at rest (fluid statics) or in motion (fluid dynamics) and their effects on boundaries such as solid surfaces or interfaces with other fluids.

<u>Definition of a fluid:</u> A substance that deforms continuously when subjected to a shear stress

Consider a fluid between two parallel plates, which is subjected to a shear stress due to the impulsive motion of the upper plate



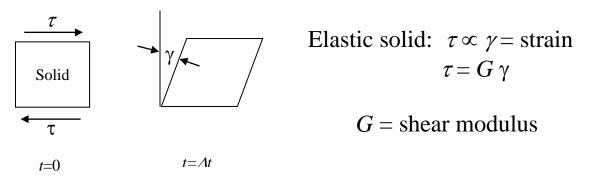


No slip condition: no relative motion between fluid and boundary, i.e., fluid in contact with lower plate is stationary, whereas fluid in contact with upper plate moves at speed *U*.

Fluid deforms, i.e., undergoes rate of strain  $\theta$  due to shear stress  $\tau$ 

Newtonian fluid:  $\tau \propto \dot{\theta}$  = rate of strain  $\tau = \mu \dot{\theta}$  $\mu$  = coefficient of viscosity

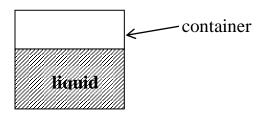
Such behavior is different from solids, which resist shear by static deformation (up to elastic limit of material)



Both liquids and gases behave as fluids


Liquids:

Closely spaced molecules with large intermolecular forces Retain volume and take shape of container



Gases:

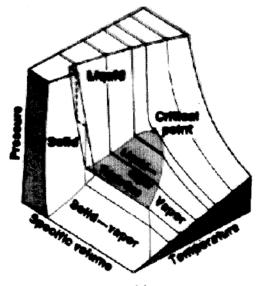
Widely spaced molecules with small intermolecular forces Take volume and shape of container



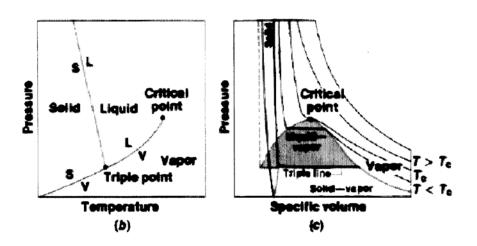
Recall *p*-*v*-*T* diagram from thermodynamics:

single phase, two phase, triple point (point at which solid, liquid, and vapor are all in equilibrium), critical point (maximum pressure at which liquid and vapor are both in equilibrium).

Liquids, gases, and two-phase liquid-vapor behave as fluids.







## **Continuum Hypothesis**

In this course, the assumption is made that the fluid behaves as a continuum, i.e., the number of molecules within the smallest region of interest (a point) are sufficient that all fluid properties are point functions (single valued at a point).

For example:

Consider definition of density  $\rho$  of a fluid

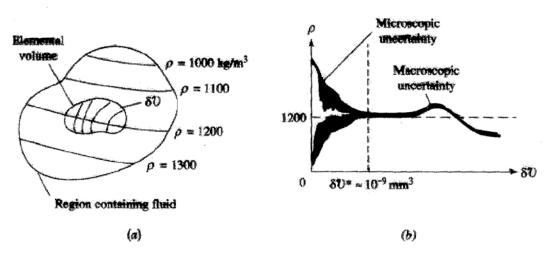
 $\rho(\underline{x},t) = \frac{\lim}{\partial \Psi \to \partial \Psi^*} \frac{\partial m}{\partial \Psi} \qquad \underline{x} = \text{position vector} = x\mathbf{i} + y\mathbf{j} + z\mathbf{k}$ t = time

 $\delta \mathbf{V}^* =$  limiting volume below which molecular variations may be important and above which macroscopic variations may be important

 $\delta \Psi^* \approx 10^{-9} \text{ mm}^3$  (or length scale of  $1^* \approx 10^{-6} \text{ m}$ ) for all liquids and for gases at atmospheric pressure

 $10^{-9}$  mm<sup>3</sup> air (at standard conditions, 20°C and 1 atm) contains  $3x10^7$  molecules such that  $\delta M/\delta \Psi = \text{constant} = \rho$ 

Note that typical "smallest" measurement volumes are about  $10^{-3} - 10^0 \text{ mm}^3 >> \delta \Psi^*$  and that the "scale" of macroscopic variations are very problem dependent



<sup>2</sup>One atmosphere equals 2116 lbf/ft<sup>2</sup> = 101,300 Pa.

#### Exception: rarefied gas flow

 $\delta \forall^*$  defines a point in the fluid, i.e., a fluid particle or infinitesimal material element used for deriving governing differential equations of fluid dynamics and at which all fluid properties are point functions:

 $l^* = 10^{-6} \text{ m} >> \text{molecular length scales}$ 

 $\lambda = \text{mean free path} = 6 \times 10^{-8} \text{ m}$ 

 $t_{\lambda} = 10^{-10} \, s = time \text{ between collisions}$ 

 $l^* = 10^{-6} \text{ m} \ll \text{fluid length scales } l = 10^{-4} \text{ m}$ For laminar flow:  $l_{max} \approx \text{smallest geometry scales of the flow}$ 

 $U_{max} < U \ transition \ to \ turbulent \ flow$ For turbulent flow:  $l_{max}$  and  $U_{max}$  determined by Kolmogorov scales at which viscous dissipation takes place, which for typical ship/airplane,

$$\begin{split} \eta &\approx 2 \times 10^{-5} \text{ m (ship)} / 2.3 \times 10^{-5} \text{ m (airplane)} \\ u_\eta &\approx 0.05 \text{ m/s (ship)} / 1.64 \text{ m/s (airplane)} \\ t_\eta &\approx 4 \times 10^{-4} \text{ s (ship)} / 1.4 \times 10^{-5} \text{ s (airplane)} \end{split}$$

## **Properties of Fluids**

Fluids are characterized by their properties such as viscosity  $\mu$  and density  $\rho$ , which we have already discussed with reference to definition of shear stress  $\tau = \mu \dot{\theta}$  and the continuum hypothesis.

- (1) <u>*Kinematic*</u>: Linear (<u>V</u>) and angular ( $\underline{\omega}/2$ ) velocity, rate of strain ( $\varepsilon_{ij}$ ), Vorticity ( $\underline{\omega}$ ), and acceleration (<u>a</u>)
- (2) <u>*Transport*</u>: Viscosity (μ), thermal conductivity (k), and mass diffusivity (D)
- (3) <u>*Thermodynamic*</u>: Pressure (*p*), density ( $\rho$ ), temperature (*T*), internal energy ( $\hat{u}$ ), enthalpy ( $h = \hat{u} + p/\rho$ ), specific heat ( $C_v, C_p, \gamma = C_p/C_v$ , etc.)
- (4) <u>*Miscellaneous*</u>: Surface tension ( $\sigma$ ), vapor pressure  $(p_v)$ , etc.

Properties can be both dimensional (i.e., expressed in either SI or BG units) or non-dimensional:

- Figure B.1 Dynamic (absolute) viscosity of common fluids as a function of temperature.
- Figure B.2 Kinematic viscosity of common fluids (at atmospheric pressure) as a function of temperature.
- Table B.1 Physical Properties of Water (BG Units)
- Table B.2 Physical Properties of Water (SI Units)
- Table B.3 Physical Properties of Air at Standard Atmospheric Pressure (BG Units)
- Table B.4 Physical Properties of Air at Standard Atmospheric Pressure (SI Units)
- Table 1.5 Approximate Physical Properties of Some Common Liquids (BG Units)
- Table 1.6 Approximate Physical Properties of Some Common Liquids (SI Units)
- Table 1.7 Approximate Physical Properties of Some CommonGases at Standard Atmospheric Pressure (BG Units)
- Table 1.8 Approximate Physical Properties of Some CommonGases at Standard Atmospheric Pressure (SI Units)

## **Basic Units**

#### System International and British Gravitational Systems

Primary Units	SI	BG
Mass M	kg	slug=32.2lbm
Length L	m	ft
Time t	S	S
Temperature T	°C (°K)	°F (°R)

Temperature Conversion:  $^{\circ}K = ^{\circ}C + 273$ 

 $^{\circ}R = ^{\circ}F + 460$ 

°K and °R are absolute scales, i.e., 0 at absolute zero. Freezing point of water is at 0°C and 32°F.

Secondary			
(derived) units	Dimension	SI	BG
velocity <u>V</u>	L/t	m/s	ft/s
acceleration <u>a</u>	$L/t^2$	$m/s^2$	ft/s <sup>2</sup>
force <u>F</u>	$ML/t^2$	N (kg·m/s <sup>2</sup> )	lbf
pressure p	$F/L^2$	Pa $(N/m^2)$	lbf/ft <sup>2</sup>
density $\rho$	$M/L^3$	kg/m <sup>3</sup>	slug/ft <sup>3</sup>
internal energy u	FL/M	J/kg (N·m/kg)	BTU/lbm

Table 1.3 Conversion Factors from BG and EE Units to SI Units. Table 1.4 Conversion Factors from SI Units to BG and EE Units.

#### Weight and Mass

 $\underline{F} = \underline{ma}$  Newton's second law (valid for both solids and fluids)

Weight = force on object due to gravity

$$W^{\circ} = mg$$
  $g = 9.81 \text{ m/s}^2$   
= 32.2 ft/s<sup>2</sup>

SI:  $\mathcal{W}(N) = m (\text{kg}) \cdot 9.81 \text{ m/s}^2$ 

BG: 
$$\mathcal{W}^{\circ}(lbf) = m(slug) \cdot 32.2 \text{ ft/ } \text{s}^2$$

EE: 
$$\mathcal{W}^{\circ}(\text{lbf}) = \frac{m(\text{lbm})}{g_c} \cdot 32.2 \text{ ft/s}^2$$
  
 $g_c = 32.2 \frac{\text{lbm} \cdot \text{ft}}{\text{s}^2 \cdot \text{lbf}} = 32.2 \frac{\text{lbm}}{\text{slug}}, \text{ i.e., 1 slug} = 32.2 \text{ lbm}$ 

$$1 N = 1 kg \cdot 1 m/s^{2}$$
$$1 lbf = 1 slug \cdot 1 ft/s^{2}$$

#### System; Extensive and Intensive Properties

System = fixed amount of matter = mass m

Therefore, by definition  $\frac{d(m)}{dt} = 0$ 

Properties are further distinguished as being either extensive or intensive.

Extensive properties:	depend on total mass of system, e.g., $m$ and $\mathcal{W}$
Intensive properties:	independent of amount of mass of system, e.g., $p$ (force/area) and $\rho$ (mass/volume)

## **Properties Involving the Mass or Weight of the Fluid**

Specific Weight,  $\gamma$  = gravitational force (i.e., weight) per unit volume  $\forall$ =  $\mathcal{W}^{q}\forall$ =  $mg/\forall$ =  $\rho g$  N/m<sup>3</sup>

(Note that specific properties are derived from intensive or extensive properties per unit mass or volume)

Mass Density  $\rho = \text{mass per unit volume}$ =  $m/\forall kg/m^3$ 

Specific Gravity S = ratio of  $\gamma_{\text{liquid}}$  to  $\gamma_{\text{water}}$  at standard  $T = 4^{\circ}\text{C}$ =  $\gamma/\gamma_{\text{water, 4}^{\circ}\text{C}}$  dimensionless

(or  $\gamma_{air}$  at standard conditions for gases)

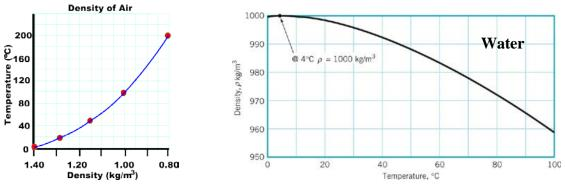
 $\gamma_{\text{water, 4}^{\circ}\text{C}} = 9810 \text{ N/m}^3 \text{ for } T = 4^{\circ}\text{C} \text{ and atmospheric pressure}$  $\gamma_{\text{air}} = 12.01 \text{ N/m}^3 \text{ at standard atmosphere } (\text{T} = 15^{\circ}\text{C} \text{ and } \text{p} = 101.33 \text{ kPa})$ 

#### Variation in Density

gases: 
$$\rho = \rho$$
 (gas, T, p) equation of state (p-v-T)  
=  $p/RT$  ideal gas  
 $R = R$  (gas)

e.g. 
$$R$$
 (air) = 287.05 N·m/kg·°K  
 $\rho$  (air) = 1.225 kg/m<sup>3</sup> at Standard Atmosphere  
( $T = 15^{\circ}$ C and  $p = 101.33$  kPa)

liquids:  $\rho \sim \text{constant}$ 



Note: For a change in temperature from 0 to 100°C, density changes about 29% for air while only about 4% for water.

Liquid and temperature	Density	Density
	$(kg/m^3)$	(slugs/ft <sup>3</sup> )
Water 20°C (68°F)	998	1.94
Ethyl alcohol 20°C (68°F)	799	1.55
Glycerine 20°C (68°F)	1,260	2.45
Kerosene 20°C (68°F)	814	1.58
Mercury 20°C (68°F)	13,350	26.3
Sea water 10°C at 3.3% salinity	1,026	1.99
SAE 10W 38°C(100°F)	870	1.69
SAE 10W-30 8°C(100°F)	880	1.71
SAE 30 38°C(100°F)	880	1.71

For greater accuracy can also use p-v-T diagram

$$\rho = \rho \text{ (liquid, } T, p)$$
$$T \uparrow \qquad \rho \checkmark$$
$$p \uparrow \qquad \rho \uparrow$$

#### **Properties Involving the Flow of Heat**

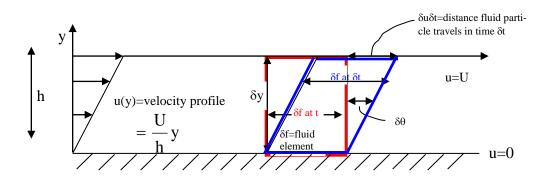
For flows involving heat transfer such as gas dynamics additional thermodynamic properties are important, e.g.

specific heats	$c_p$ and $c_v$	J/kg·°K
specific internal energy	û	J/kg
specific enthalpy	$h = \hat{u} + p/\rho$	J/kg

#### **Viscosity**

Recall definition of a fluid (substance that deforms continuously when subjected to a shear stress) and Newtonian fluid shear / rate-of-strain relationship:  $\tau = \mu \dot{\theta}$ .

Reconsider flow between fixed and moving parallel plates (Couette flow)



Newtonian fluid: 
$$\tau = \mu \dot{\theta} = \mu \frac{\delta \theta}{\delta t}$$
  
 $\tan \delta \theta = \frac{\delta u \delta t}{\delta y}$  or  $\delta \theta = \frac{\delta u \delta t}{\delta y}$  for small  $\delta \theta$ 

therefore 
$$\delta \dot{\theta} = \frac{\delta u}{\delta y}$$
 i.e.,  $\dot{\theta} = \frac{du}{dy}$  = velocity gradient

and  $\tau = \mu \frac{du}{dy}$ 

Exact solution for Couette flow is a linear velocity profile

$$u(y) = \frac{U}{h}y$$
 Note:  $u(0) = 0$  and  $u(h) = U$   
i.e., satisfies no-slip  
boundary condition

where

U/h = velocity gradient = rate of strain

 $\mu$  = coefficient of viscosity = proportionality constant for Newtonian fluid

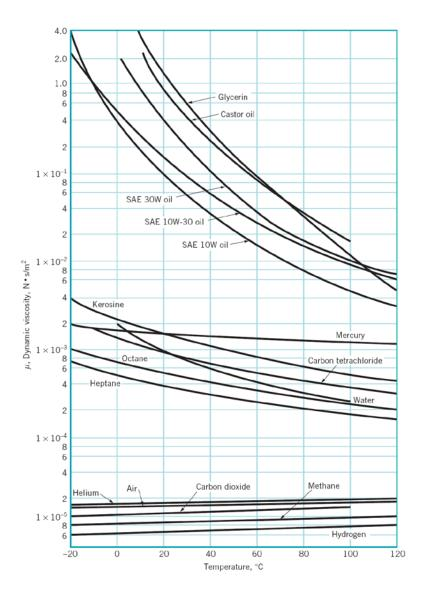
$$\mu = \frac{\tau}{\frac{du}{dy}} = \frac{N/m^2}{\frac{m}{s}/m} = \frac{Ns}{m^2}$$
$$v = \frac{\mu}{\rho} = \frac{m^2}{s} = \text{kinematic viscosity}$$

 $\mu = \mu$ (fluid;*T*,*p*) =  $\mu$ (gas/liquid;*T*)

gas and liquid  $\mu \uparrow p \uparrow$ , but small  $\Delta \mu$ 

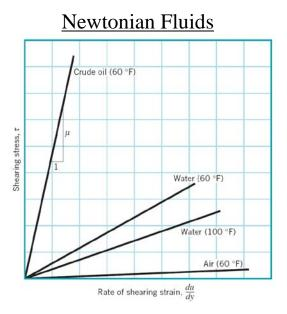
gas: $\mu \uparrow T \uparrow$ liquid: $\mu \checkmark T \uparrow$ 

Due to structural differences, more molecular activity for gases, decreased cohesive forces for liquids




#### Newtonian vs. Non-Newtonian Fluids

Dilatant (Shear thickening):	τ 🛧	du/dy ↑	
Newtonian:	$\tau \propto$	du/dy	
Pseudo plastic (Shear thinning):	$\tau \checkmark$	du/dy <b>↑</b>	
Bingham plastic: Requires $\tau$ before becomes fluid			
Example: toothpaste, mayonnaise			



$$\tau \propto \frac{du}{dy}$$

$$\mu$$
 = slope



$$\tau \propto \left(\frac{du}{dy}\right)'$$

- n > 1 (shear thickening) Slope increases with increasing  $\tau$ ; ex) cornstarch, quicksand
- *n* < 1 (shear thinning) Slope decreases with increasing τ;</li>
   ex) blood, paint, liquid plastic

#### **Elasticity (i.e., compressibility)**

Increasing/decreasing pressure corresponds to contraction/expansion of a fluid. The amount of deformation is called elasticity:  $E_v$  = bulk modulus of elasticity

$$dp \propto -\frac{d\Psi}{\Psi}$$
; Constant =  $E_{\nu}$   $dp > 0 \Rightarrow \frac{d\Psi}{\Psi} < 0$ 

Increase pressure, decrease volume. ∴ minus sign used

and by definition, 
$$m = \rho \Psi$$
  
 $dm = \rho d\Psi + \Psi d\rho = 0$   
 $-\frac{d\Psi}{\Psi} = \frac{d\rho}{\rho}$ 

Thus,

$$E_{v} = -\frac{dp}{d\Psi/\Psi} = \frac{dp}{d\rho/\rho} = \rho \frac{dp}{d\rho} \left[ N/m^{2} \right]$$

Liquids are in general incompressible, e.g.  $E_n = 2.2 \text{ GN/m}^2$  water

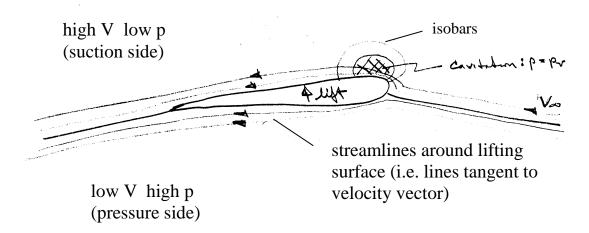
i.e. 
$$\Delta \Psi = 0.05\% \Psi$$
 for  $\Delta p = 1$ MN/m<sup>2</sup>  
(G=Giga=10<sup>9</sup> M=Mega=10<sup>6</sup> k=kilo=10<sup>3</sup>)

Gases are in general compressible, e.g. for ideal gas (i.e.,  $p = \rho RT$ ) at T = constant (isothermal)

$$\frac{dp}{d\rho} = RT$$
$$E_{v} = \rho RT = p$$

#### Vapor Pressure and Cavitation

When the pressure of a liquid falls below the vapor pressure it evaporates, i.e., changes to a gas. If the pressure drop is due to temperature effects alone, the process is called boiling. If the pressure drop is due to fluid velocity, the process is called cavitation. Cavitation is common in regions of high velocity, i.e., low p such as on turbine blades and marine propellers.

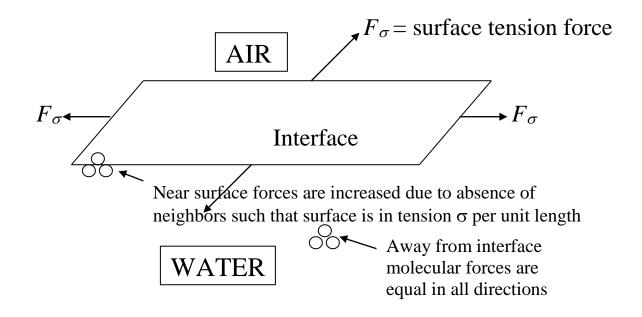


Cavitation number, 
$$C_a = \frac{p - p_v}{\frac{1}{2}\rho V_{\infty}^2}$$

 $C_a < 0$  implies cavitation

## **Surface Tension and Capillary Effects**

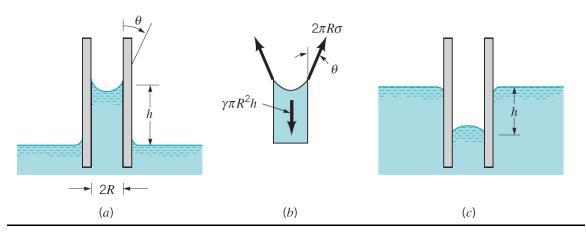
At the interface of two immiscible fluids (e.g., a liquid and a gas), forces develop to cause the surface to behave as if it were a stretched membrane. Molecules in the interior attract each other equally, whereas molecules along the surface are subject to a net force due to the absence of neighbor molecules. The intensity of the molecular attraction per unit length along any line in the surface is call the surface tension and is designated by the Greek symbol  $\sigma$ .



 $\sigma_{air/water} = 0.073 \text{ N/m}$   $F_{\sigma} = \sigma \times L = \text{line force with direction normal to the cut}$ L = length of cut through the interface

#### Effects of surface tension:

#### Contact angle:



 $\theta < 90^{\circ}$ , Wetting e.g., Water,  $\theta \approx 0^{\circ}$ 

 $\theta > 90^{\circ}$ , Non-wetting e.g., Mercury,  $\theta \approx 130^{\circ}$ 

1. Capillary action in small tube

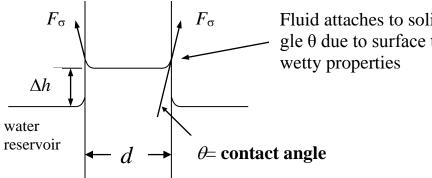
 $\Delta h = 4\sigma/\gamma d$ 

2. Pressure difference across curved interface

 $\Delta p = \sigma/R$  R = radius of curvature

- 3. Transformation of liquid jet into droplets
- 4. Binding of wetted granular material such as sand
- 5. Capillary waves: surface tension acts as restoring force resulting in interfacial waves called capillary waves

#### Capillary tube



Fluid attaches to solid with contact angle  $\theta$  due to surface tension effect and

**Example:** Capillary tube d = 1.6mm = 0.0016m  $F_{\sigma} = \sigma \times L$ , L=length of contact line between fluid & solid (i.e.,  $L = \pi D = \text{circumference}$ )

water reservoir at 20° C,  $\sigma = 0.073$  N/m,  $\gamma = 9790$  N/m<sup>3</sup>

$$\Delta h = ?$$
  

$$\Sigma F_z = 0$$
  

$$F_{\sigma,z} - \mathcal{W}^\circ = 0$$
  

$$\sigma \pi d \cos \theta - \rho g \Psi = 0 \qquad \theta \sim 0^\circ \Rightarrow \cos \theta = 1$$
  

$$\rho g = \gamma$$
  

$$\nabla \pi d - \gamma \Delta h \frac{\pi d^2}{4} = 0 \qquad \Psi = \Delta h \frac{\pi d^2}{4}$$
  

$$= Volume \text{ of fluid above reservoir}$$
  

$$\Delta h = \frac{4\sigma}{\gamma d} = 18.6mm$$

#### Pressure jump across curved interfaces

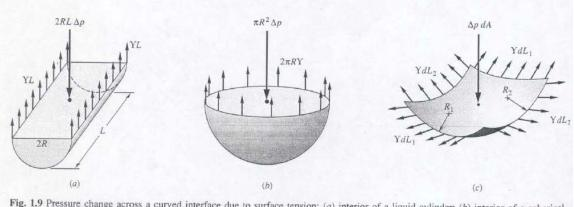


Fig. 1.9 Pressure change across a curved interface due to surface tension: (a) interior of a liquid cylinder; (b) interior of a spherical droplet; (c) general curved interface.

(a) Cylindrical interface Force Balance:

 $2\sigma L = 2 RL \cdot (p_i - p_o)$ 

 $\Delta p = \sigma / R$ 

 $p_i > p_o$ , i.e. pressure is larger on concave vs. convex side of interface

(b) Spherical interface (Droplets)  $\pi \cdot 2R\sigma = \pi R^2 \Delta p \rightarrow \Delta p = 2\sigma/R$ 

Bubble:  $\pi \cdot 2R\sigma + \pi \cdot 2R\sigma = \pi R^2 \Delta p \implies \Delta p = \frac{4\sigma}{R}$ 

(c) General interface

 $\Delta p = \sigma(R_1^{-1} + R_2^{-1})$ 

 $R_{1,2}$  = principal radii of curvature

## A brief history of fluid mechanics

See textbook section 1.10. (page 27)

## **Fluid Mechanics and Flow Classification**

<u>Hydrodynamics:</u> flow of fluids for which density is constant such as liquids and low-speed gases. If in addition fluid properties are constant, temperature and heat transfer effects are uncoupled such that they can be treated separately.

Examples: hydraulics, low-speed aerodynamics, ship hydrodynamics, liquid and low-speed gas pipe systems

<u>Gas Dynamics:</u> flow of fluids for which density is variable such as high-speed gases. Temperature and heat transfer effects are coupled and must be treated concurrently.

Examples: high-speed aerodynamics, gas turbines, high-speed gas pipe systems, upper atmosphere